### Effect of different microalgae diets on *Apocyclops panamensis* (Marsh, 1913) as live feed for fish larval rearing

#### Laura Ballesteros-Redondo<sup>a,\*</sup>, Harry W. Palm<sup>a</sup>, Hanno Bährs<sup>b</sup> and Adrian A. Bischoff<sup>a</sup>

<sup>a</sup>University of Rostock, Faculty of Agricultural and Environmental Sciences, Department of Aquaculture and Sea-Ranching, Justus-von-Liebig-Weg 6, 18059 Rostock, Germany. <u>laura.redondo@uni-rostock.de</u>, adrian.bischoff-lang@uni-rostock.de, <u>harry.palm@uni-rostock.de</u>

<sup>b</sup>Aquacopa GmbH, Hoher Damm 25, 17194 Jabel, Germany. baehrs@aquacopa.de

aqua

gefördert durch



Deutsche Bundesstiftung Umwelt

www.dbu.de





Landesforschungsanstalt für Landwirtschaft und Fischerei





European Regional Development Fund



Traditio et Innovatio

26.04.2021 © 2009 UNIVERSITÄT ROSTOCK | AGRAR- UND UMWELTWISSENSCHAFTLICHE FAKULTÄT

 Introduction
 Material & Methods
 Results
 Discussion

 The effort done in aquaculture to rear fish larvae has increased in the past years

 Copepods seem to be promising candidates because of their size, swimming behaviour and nutritional composition





# Introduction Material & Methods Results Discussion

- One candidate is *Apocyclops panamensis*
- Cyclopoid copepod
- Candidate for intensive culture
- Smaller size than other copepods could have an

advantages for the small pikeperch larvae

• But we still do not know if A. panamensis can fill







#### Introduction

Universität

Rostock

## Material & Methods

Results

- Our aim was to investigate the potential use of *A.* panamensis as a live food for fish larvae
- For this purpose, we tested three diets (see next slide) in three independent experiments at different nauplii stocking densities (4, 8 and 34 nauplii\*ml<sup>-1</sup>)
- We filtered the original culture through a net of 100 µm to remove copepodites and adults and through another net of 50 µm to collect the nauplie

26.04.2021

Traditio et Innovatio



Discussion

#### Introduction

#### Material & Methods

Results Discussion

- <u>Three diets</u>:
  - N100% (Nannochloropsis sp. at 200.000 cells\*mL<sup>-1\*</sup>day<sup>-1</sup>)
  - ISO100% (*I. galbana* at 100.000 cells\*mL<sup>-1\*</sup>day<sup>-1</sup>)
  - N+I (Nannochloropsis sp. at 100.000 cells\*mL<sup>-1\*</sup>day<sup>-1</sup> + *I. galbana* at 50.000 cells\*mL<sup>-1\*</sup>day<sup>-1</sup>)
- The microalgae were culture to be in the exponential phase while feeding the copepods





All the experiments consisted in the analysis of the effect of the initial stocking

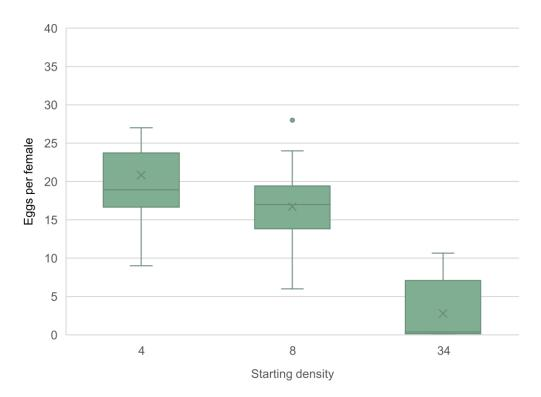
#### density and the three diets on the:

- Total density (specimens\*ml<sup>-1</sup>)
- Density of each group (groups are nauplie, copepodites, males and females)
- Population structure (% of each group)
- Size of each group
- Some reproduction parameters: eggs per females, total number of eggs and ratio male:female



#### Effect of the initial stocking density

The main difference between the three experiments or initial stocking densities was the amount of eggs per females, being this number the highest in experiment 1 (4 nauplie\*ml<sup>-1</sup>) and the lowest in experiment 3 (34 nauplie\*ml<sup>-1</sup>) (Kruskal-Wallis test p=0.00)



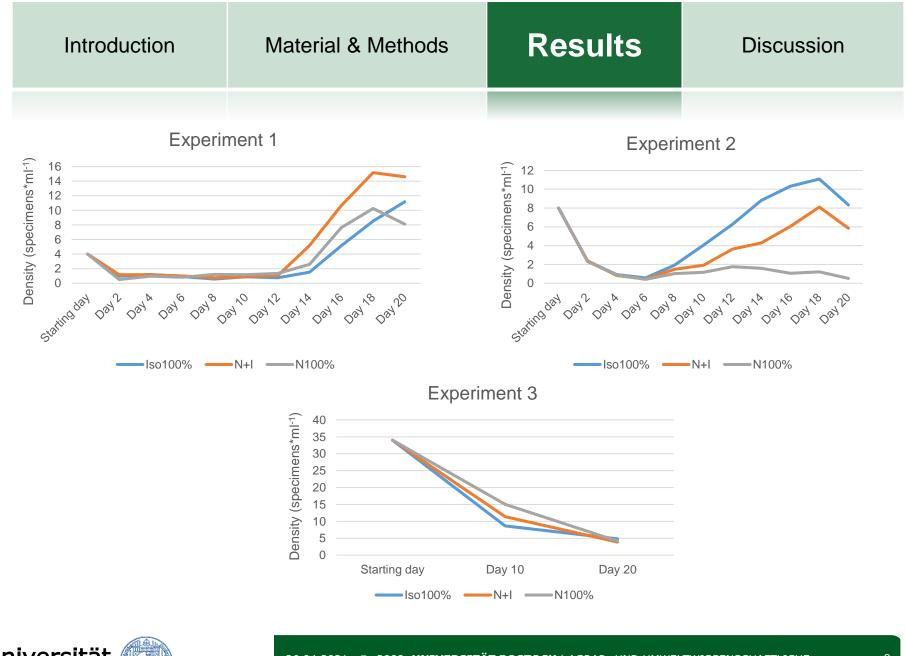


26.04.2021 © 2009 UNIVERSITÄT ROSTOCK | AGRAR- UND UMWELTWISSENSCHAFTLICHE FAKULTÄT



- There were **statistical differences** between diets in relation the **total density** (Kruskal-Wallis test p=0.017)
- The total density in experiments 1 and 2 (4 and 8 nauplie\*ml<sup>-1</sup> respectively) showed a similar pattern. The initial stocking density decreased until around 1 nauplii\*ml<sup>-1</sup> and then, there is an increase, when the reproduction started. At the end of both experiments we could see that the lowest total density was the culture fed only *Nannochloropsis* sp. (see next slide)
- During the experiment 3 (34 nauplie\*ml<sup>-1</sup>), the total density always decreased





#### Universität Rostock

26.04.2021 © 2009 UNIVERSITÄT ROSTOCK | AGRAR- UND UMWELTWISSENSCHAFTLICHE FAKULTÄT

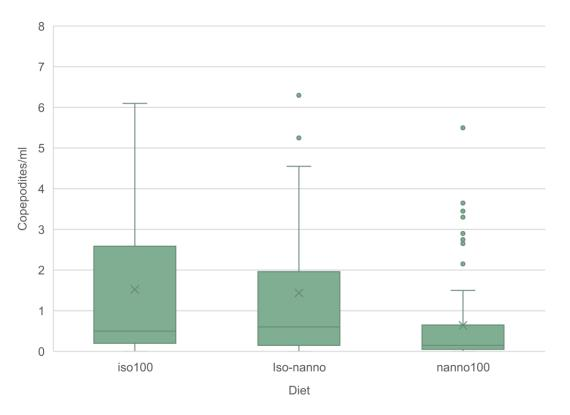
# Introduction Material & Methods Results Discussion

#### Effect of the diets

- There were only significant
   differences between diets in
   relation the copepodites density
   and not in the rest of the groups
   (Kruskal-Wallis test p=0.001)
- Pairwise comparison showed that
   the difference is between N100%
   and the other two diets for both,

total and copepodite density







#### Effect of the **diets**

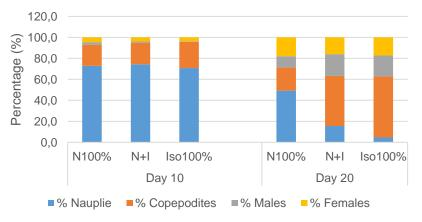
- There were **statistical differences** between diets in relation the **proportion of nauplii** (ANOVA p=0.036) and the **proportion of copepodites** (Kruskal-Wallis test p=0.001)
- As we already saw previously, there are differences in the density of the copepodites. Thus, the differences in the percentage of copepodites are logic. The proportion of nauplii also varies with the diet. (See next slide)
- There are no differences in percentage of males and females, ration male:female, total number of eggs and eggs per females in relation to the diets



#### **Results** Discussion Introduction Material & Methods **Experiment 1 Experiment 2** 120,0 120,0 100,0 Percentage (%) Percentage (%) 100,0 80,0 80,0 60,0 60,0 40,0 40,0 20,0 20,0 0,0 0,0 lso100% N+I Iso100% N100% N+I N100% N100% N+I lso100% N100% N+I lso100%

Nauplie % Copepodites % Males % Females
Experiment 3

Day 20





Day 10

26.04.2021 © 2009 UNIVERSITÄT ROSTOCK | AGRAR- UND UMWELTWISSENSCHAFTLICHE FAKULTÄT

■% Nauplie

Day 10

Copepodites

Day 20

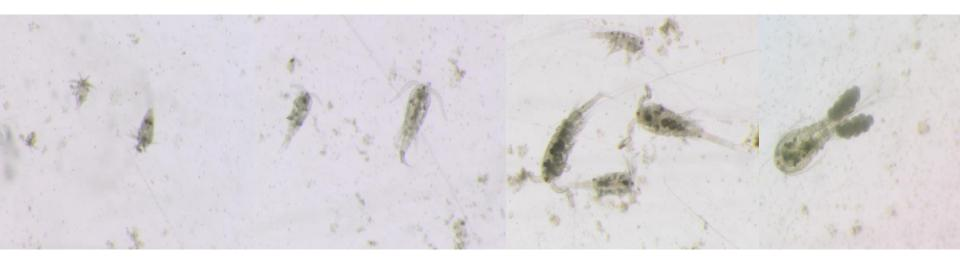
% Females

% Males

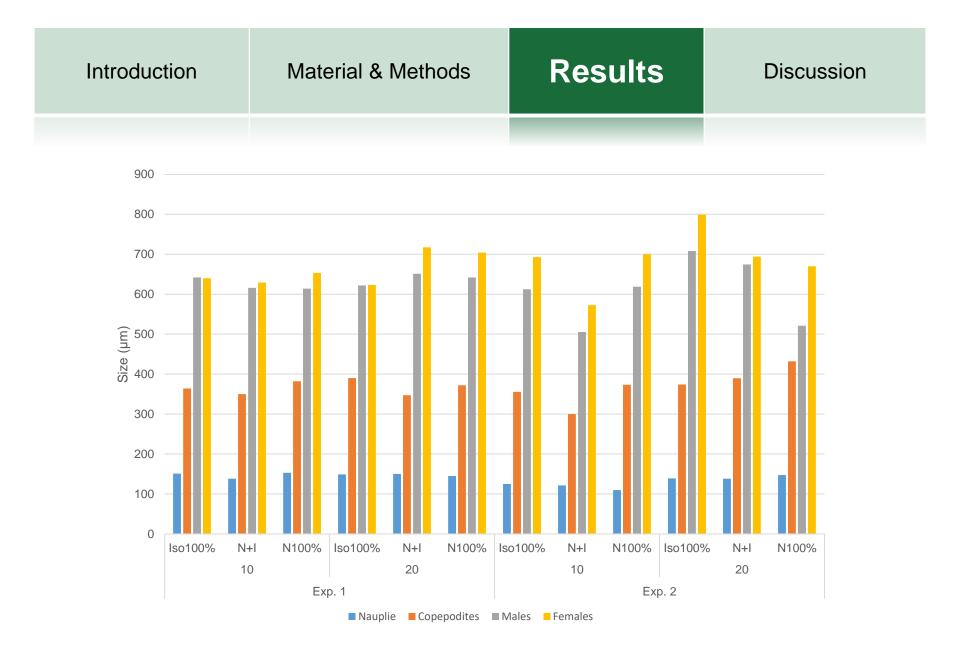


#### Effect of the **diets**

- There was no effect of the diets in relation to the size of each group
- Furthermore, no differences were found in relation to the initial **stocking density** and neither along time (See next slide)









As we saw before, the diet containing only *Nannochloropsis* sp. got the lowest density at the end of the experiment. Moreover, this diet had more proportion of nauplie over copepodites (but less total number of copepods). This could mean that a lower proportion of nauplie survived to reach the next stage in comparison to the other diets. Therefore:

✓ *I. galbana* seems to be the best diet and 50. – 100.000 cells\*ml<sup>-1</sup> looks to be enough to have densities between 6 and 14 *A. panamensis*\*ml<sup>-1</sup>





The highest densities at the end of the experiment were found during the first experiment, with a stocking density of 4 nauplie\*ml<sup>-1</sup>. This fact can be explained by the amount of food available for each copepod, which was higher in the first experiment. And of course, could be the same for the females, which could produce more eggs. Therefore:

 Food availability can influence the survival of the copepods and the production of eggs by females





Diets seems to have no effect on **size** of *A. panamensis.* As showed in previous graphics, adults are over 500  $\mu$ m. Thus, we have the posibility to filter the culture at 350-400  $\mu$ m :

- ✓ to keep the adults for reproduction and some copepodites to become adults and therefore, maintain the culture
- To extract nauplie and smaller copepodites to feed fish
   larvae covering also like this, a wide range in case of high
   fish size variability



Discussion



Introduction	Material & Methods	Results	Discussion

We can conclude that *A. panamensis* is a good candidate for aquaculture:

- Relative high culture density (between 6-14\*ml<sup>-1</sup>) with 50. – 100.000 cells\*ml<sup>-1</sup> per day
- **Stable length** (posibility to filter per size) for feeding fish larvae and for maintenance
- Research about the nutritional composition should be done





### Thanks for your attention





26.04.2021 © 2009 **UNIVERSITÄT ROSTOCK** | AGRAR- UND UMWELTWISSENSCHAFTLICHE FAKULTÄT